

Reimagine SamTrans

November 2019







Overview

- What is Reimagine SamTrans?
- Project Goals and Timeline
- State of SamTrans
- Market Research
- Public Outreach
- Next Steps







What is Reimagine SamTrans?







What is Reimagine SamTrans?

Reimagine SamTrans is a Comprehensive Operational Analysis (COA), which is an in-depth study of a transit network to identify areas of improvement.

Reimagine SamTrans will result in a redesigned bus network in 2021.







Why Reimagine SamTrans?

- Significant change in the last five years:
 - Public transit disrupted by new and changing mobility options
 - Rider market and mobility needs shifting
- Transit agencies are responding:
 - Many undertaking comprehensive evaluations of route networks
 - Helps identify opportunities to better provide services
 - Goal is to improve customer experience and grow ridership

SamTrans is not immune to these challenges, but is uniquely positioned to respond creatively because of Measure W.







Project Goals and Timeline







Goals

The goals of Reimagine SamTrans are to:

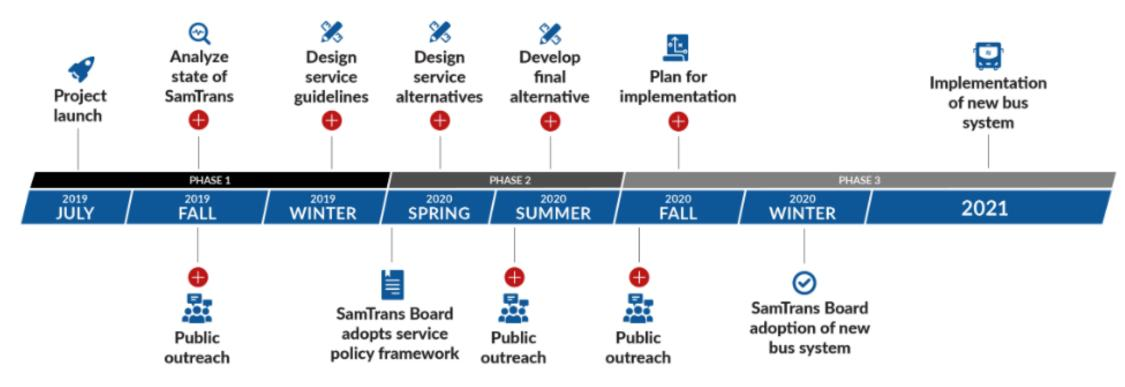
- Improve the experience for existing SamTrans customers
- Grow new and more frequent ridership on SamTrans
- Build SamTrans' efficiency and effectiveness as a mobility provider







Timeline









Outcome of Phase One

State of SamTrans

Market Research

Public Outreach

Service Policy Framework







State of SamTrans







Existing Route Network



Serves more than **35,000** passenger boardings each weekday





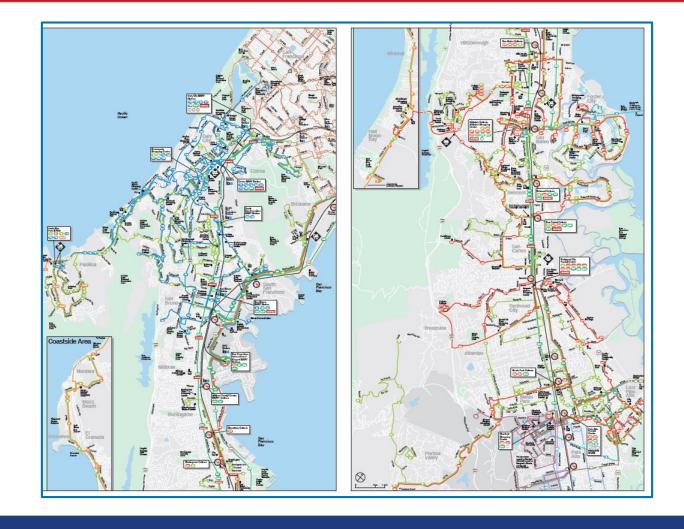
Operates 70 fixed routes and one on-demand route.







Existing Route Network







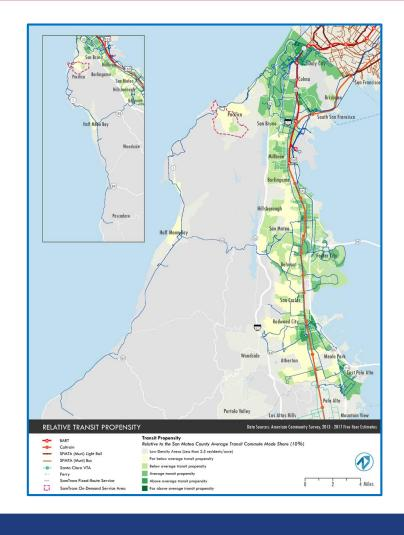


Transit Likelihood Analysis

Factors considered:

- Population density
- Vehicle ownership
- Household income
- Race and ethnicity
- Age

North County, East Palo Alto, and El **Camino Real corridor strongest for** transit likelihood among residents.

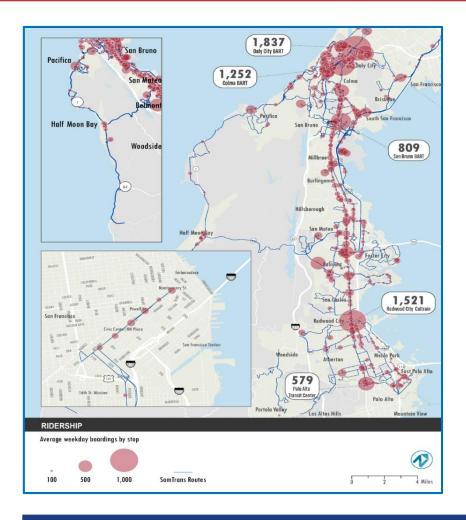








Average Weekday Boardings by Stop



- Strongest concentrations of ridership occur in North County.
- Opportunities also exist in Mid and South County at key transfer points.

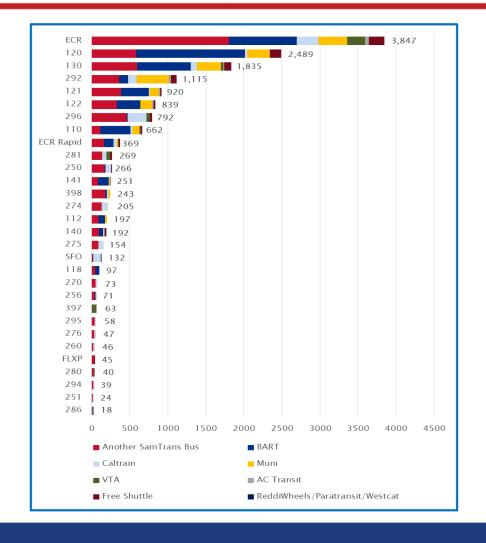






Daily Weekday Transfers by Route

- Nearly half of SamTrans riders transfer to another SamTrans bus to complete their trip.
- Routes near BART and Muni see most transfers.









Market Research







Market Research

- Countywide Transportation Survey (Aug-Oct 2019)
 - Goal: Understand the overall transportation preferences and habits of SM County residents.
 - Understand travel behavior for both riders and non-riders
 - Willingness to try transit or other modes
 - Experiences with SamTrans
 - Statistically significant, respondents reflect County demographics (>1,800 surveys completed)
- Three focus groups with riders and non-riders







Public Outreach

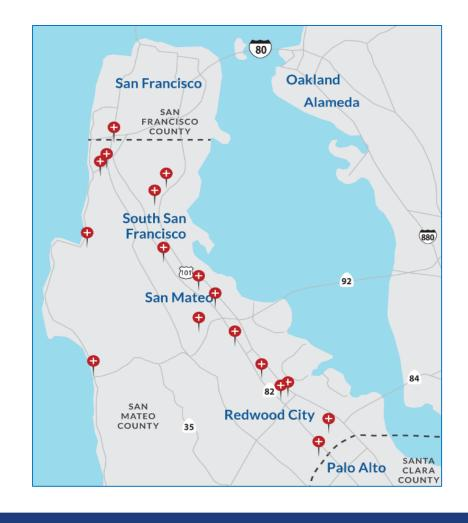






Community Outreach

- November–December 2019
- We went out in the community at bus stops, transit hubs, main corridors, and community events.
- Future event information at www.reimaginesamtrans.com/getinvolved.
- Bus operator outreach ongoing









How do you give your input?

Take Our Survey! www.reimaginesamtrans.com/survey








It's time to think about...


What's more important to you?













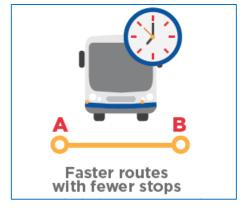


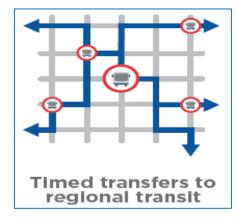


It's time to think about...

What's more important to you?

















What We Need From You!

- If you have feedback on SamTrans bus service, now is the time talk to us!
- Take the survey and tell your friends and family! Open Nov. 1 to Dec. 31
- Comment any time on our website www.reimaginesamtrans.com or email reimagine@samtrans.com







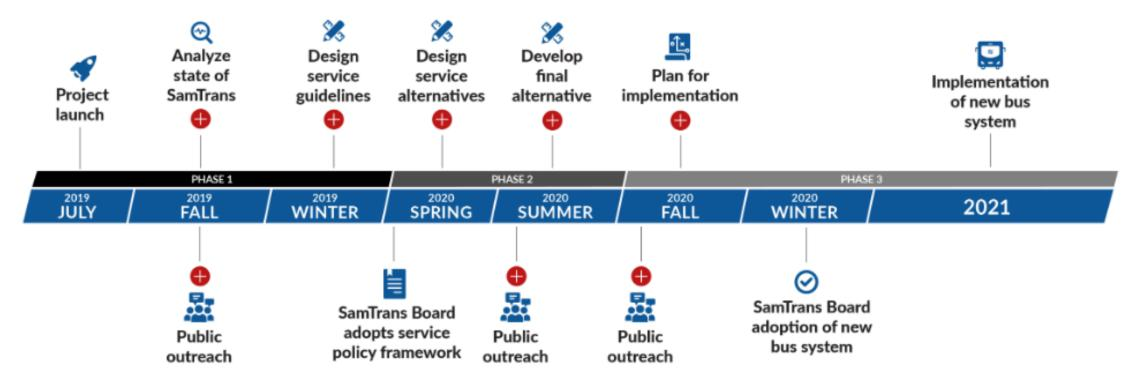
Next Steps







What's next:









Questions?



