



## **Continuing Fiscal Issues**

samTrans

• Fiscal Year 2013

• Debt service: \$24.4 million

• Reserve funds: \$10.5 million

• Paratransit: \$14.5 million

• Caltrain:\$14 million (variety of sources)

## **Special Board Meeting**

samTrans

#### **September 2011, South San Francisco**

- Review of dedicated funding activities
  - Alliances/coalition
  - Public meetings
  - SVLG poll/sales tax increase
- Opted out of 2012 ballot
  - Voter attitudes
  - Economic environment

## **Building Public Support**

samTrans

- Public attitudes toward District
- Outreach/communications/listening
- Future communications
- Future policy options

## **Measuring Public Support**

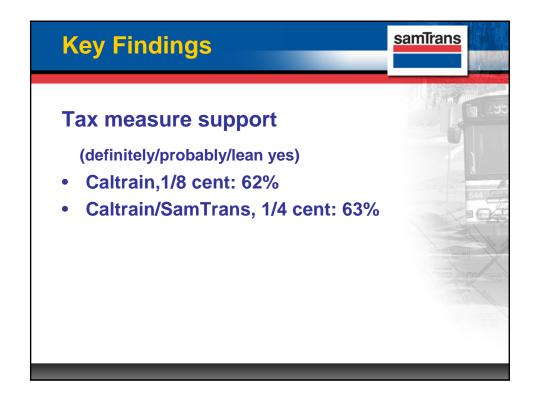
samTrans

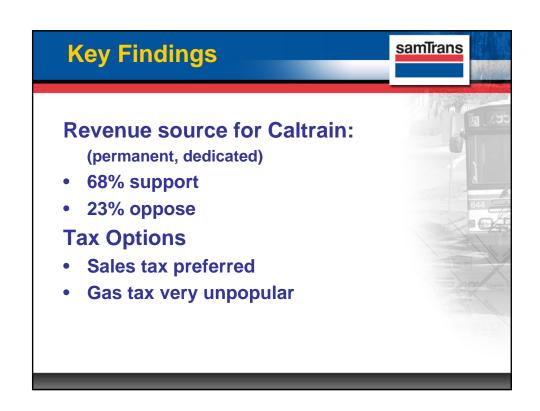
#### **Tulchin Research, San Francisco**

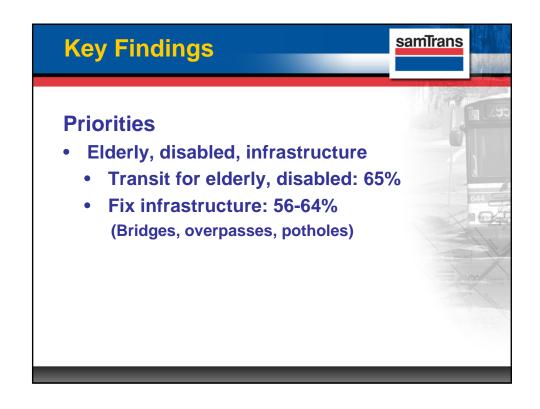
- 800 likely November, 2012 voters
  - June 13-18
- Best possible voter sample
- Margin of error +/- 3.46 percent

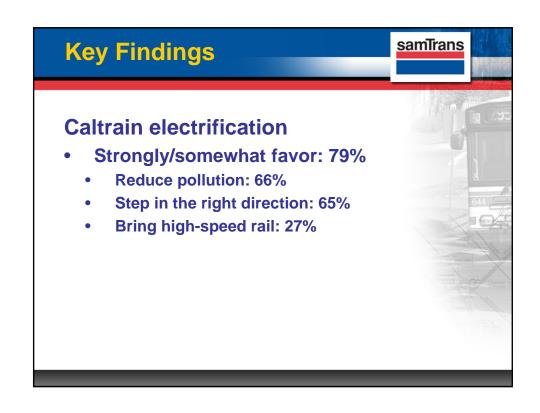
# Leading issues: (extremely/very concerned) • Economy and jobs: 77% • Wasteful government spending: 71% • Local government budget deficits: 64% • Budget cuts to services: 52% • Cuts in funding and services to public transportation: 37% • Lack of public transportation: 24%



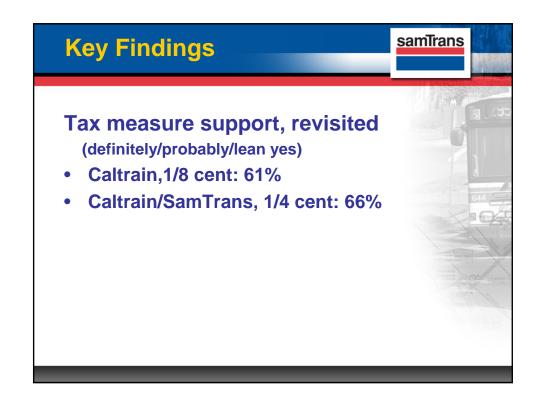








# Convincing messages (very/somewhat) Reduce traffic: 81% Dedicated funding necessary: 77% Caltrain on right track: 77% Infrastructure: 74% Inadequate funding for bus system: 65%



### Messages

samTrans

- Get cars off the roads
- Support for elderly and disabled
- Public services should not be cut, must be well-run
- District is well-run, on right track
- Electrification is popular

## **Next Steps**

samTrans

- Board engagement/policy direction
  - Continue to address budget challenges
  - Explore funding options
  - Build public confidence/support
    - Social media
    - News media
    - Outreach activities