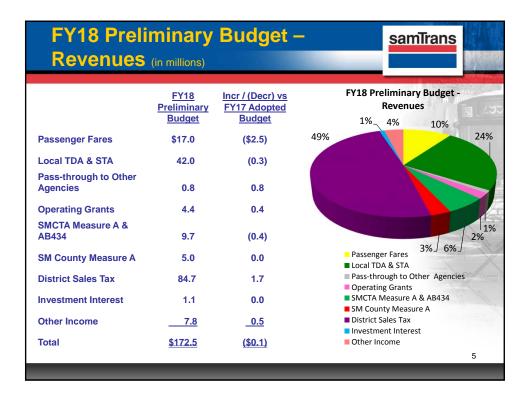
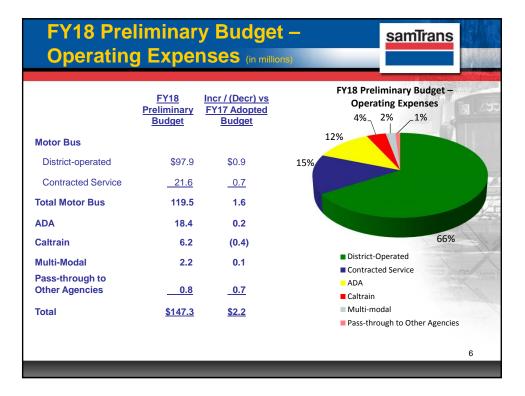
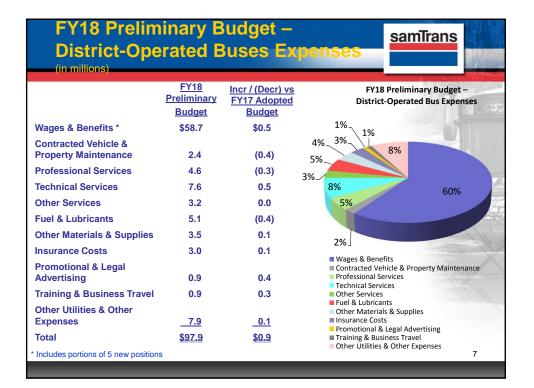


FY18 Preliminary Bu Overview (in millions)	ıdget –	samīrans
		the same of the second
	<u>FY2018</u> Preliminary <u>Budget</u>	Incr / (Decr) vs FY2017 Adopted Budget
Sources of Funds – Total	\$172.5	\$0.1
Uses of Funds – Total	\$178.7*	\$5.9
Operating	147.3	2.2
Sales Tax for Capital	9.8	3.7
Debt Service	21.7	0.0
Project Surplus / (Deficit)	<u>(\$6.2)</u> **	<u>(\$5.9)</u>
* Does not include any increases to salaries or wages **Deficit to be covered by Reserves		
Note: Numbers may not foot throughout presentation	n due to rounding	4







cludes 5 new FTE positions	necessary to me	et existing needs.
New Position Requests	Annualized Cost	FY18 Cost of SamTrans Operating
Market Development Contract Administrator	\$ 170,510	\$ 49,732
Associate Contract Officer	\$ 136,158	\$ 40,847
HR Specialist	\$ 120,447	\$ 120,447
ADA Coordinator	\$ 159,305	\$ 79,652
Human Resources Assistant	\$ 102,947	\$ 102,947
TOTAL	\$ 689,367	\$ 393,625

