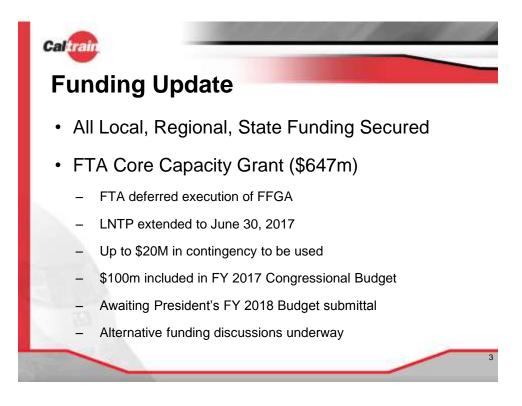
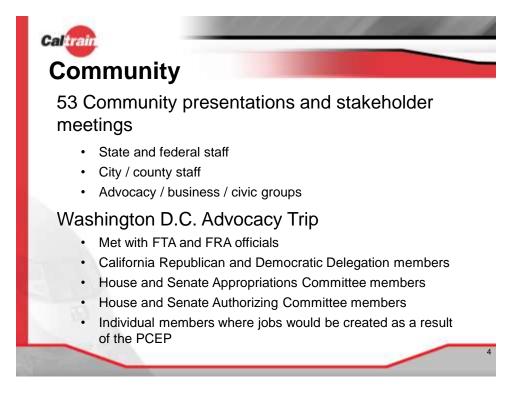


Local Policy Maker Group


May 25, 2017


























Electrification Infrastructure

Design Build Contract (Balfour Beatty Infrastructure, Inc.)	 Advanced 65% OCS layout design Signal system design meetings Continued with pothole location layouts Geotechnical boring completed in all Segments
	 Continued potholing in Segments 2 and 4
Tunnel Modifications	 Completed 95% design drawings and specifications Design coordination with Union Pacific continues
CEMOF	 Advancement of conceptual design work and modifications
	 Coordinating with the Rail Operations and Maintenance group and EMU manufacturer

Electrifica	tion Infrastructure Continued
PG&E	Scoping documents for infrastructure improvements and traction power substation interconnects were received and reviewed
	Finalization of Power Quality and Protection Scheme studies underway
Utility Relocation and Coordination	 Monthly utility coordination meetings continued with communications and power carriers Continued work with utility owners on relocation strategies and schedule Continued coordination on relocation notices
DBE Participation and Labor	Design Build Contract goal 5.2%

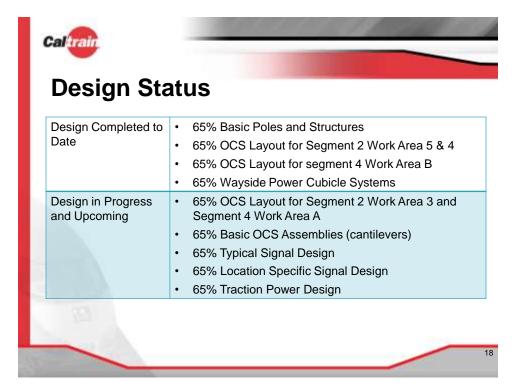


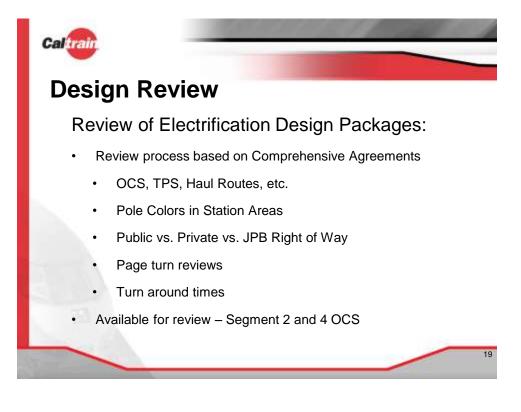


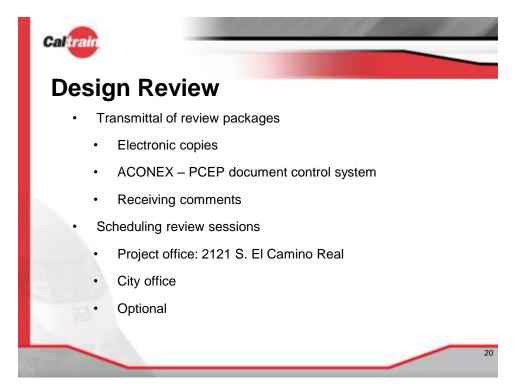




Field Work Status












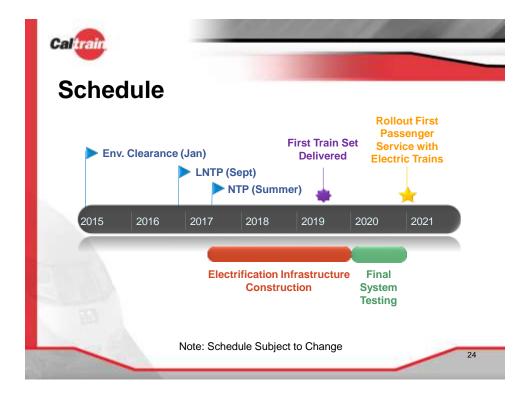




Third Party Agreements

Agreements	 16 executed by City / County SF, Atherton, Palo Alto, and in-progress
Cooperative Agreement	San Mateo and Santa Clara Counties approvedSF in-progress
Utilities	Electrification requirements approved by CPUC
Transportation	Formal agreement not needed for Caltrans







Budget & Expenditures

	B	udget	Costs Qua		1	osts :0 ate		timate at npletion
Electrification	\$	697M	\$	28M	\$	83M	\$	697M
EMU	\$	551M	\$	13M	\$	14M	\$	551M
Separate Contract & Support Costs	\$	417M	\$	8M	\$	99M	\$	417M
Contingency	\$	315M		-		-	\$	315M
PCEP Total	\$ ⁻	1,980M	\$	49M	\$	196M	\$	1,980M
Note: Budget / Expenditures as of March 31, 2017 2							25	

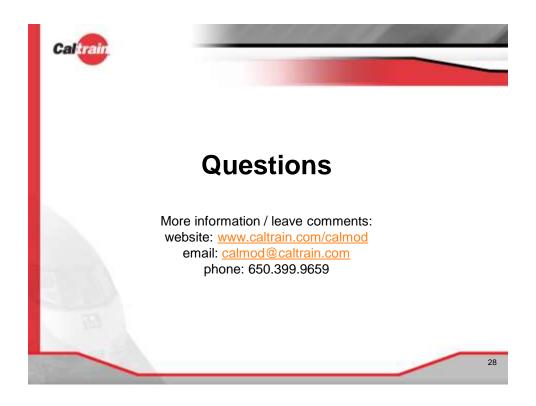




Real Estate

Segment	Appraisal Packages Needed	Appraisals Completed	Acquisition Offers Presented	Acquisition Offers Accepted		
Segment 1	8	0	0	0		
Segment 2	27	26	21	13		
Segment 3	11	2	0	0		
Segment 4	9	9	8	0		
Total	55	37	29	13		
As of Morph 2017						

As of March 2017



27